GP465 | Express-It Bumper Stickers (Pk/24)

MORE IDEAS...

- Decorate your bedroom door.
- Add glitter or sequins.
- Decorate your bike.

MAKING IT EASY to SAVE MORE on your next order!

$10 OFF Your Next Order of only $39.00 or more.

Please mention Offer Code: **M2467**

Minimum order $39 excludes shipping and taxes.
Limit one per order.
May not be combined with other offers or bid or contract pricing.
See current S&S® catalog or Help at ssww.com for Offer Terms and Conditions.
We reserve the right to terminate this offer at any time without notice.

Call Toll-Free
1-800-243-9232

Online:
ssww.com

Customer Service:
1-800-937-3482

Email:
cservice@ssww.com

FAX:
1-800-566-6678

S&S® Worldwide

© Copyright 2012 S&S® Worldwide Inc. All rights reserved. No part of this project may be copied or duplicated without the express written permission of S&S Worldwide.

Reorder Number

GP465 | 1.1

S&S® Worldwide
MAKING IT EASY
to Help People Play and Learn

Gee-Perz®
Just Add Imagination... We Provide the Rest!

Express-It Bumper Stickers (Pk/24)

PLEASE READ ALL INSTRUCTIONS BEFORE STARTING

YOUR KIT CONTAINS:

- Peel-off Stickers
- Markers
- Design Ideas
- Tablecloth

AGE GROUP: 5 and up
PREP TIME: 5 minutes
PROJECT TIME: 30 minutes

YOU WILL NEED:

- Pencil

GP465

INSTRUCTIONS:

1. Decide what kind of design or slogan you would like on your sticker. You may use one of our designs or create one of your own.

2. Lightly draw your design on the sticker with the pencil. Color the design in with markers, being careful not to smudge it.

   Your bumper stickers can express such themes as:
   My Favorite _____.
   I'm a Fan of _____. (team)
   Go (team name), Go!
   I ♥ my pet _____.
   Honk if you love _____.
   I'm an Honor Student at _____ (school).

3. Be sure to ask permission before putting your sticker up. Clean and wipe the bumper or area where the sticker is to be placed. Peel off the backing and press the sticker into place on the bumper of a car, the door to your room or maybe on a skateboard.