GP1731 | Lanterns (Pk/12)

MORE IDEAS...

Add string or cord many lanterns and hang them up as decoration.

Have each child decorate along a unique theme and have a lantern parade.

MAKING IT EASY to SAVE MORE on your next order!

$10 OFF
Your Next Order of only $39.00 or more.

Please mention Offer Code: **M2467**
Minimum order $39 excludes shipping and taxes.
Limit one per order.
May not be combined with other offers or bid or contract pricing.
See current S&S® catalog or Help at ssww.com for Offer Terms and Conditions.
We reserve the right to terminate this offer at any time without notice.

Call Toll-Free
1-800-243-9232

Online:
ssww.com

Customer Service:
1-800-937-3482

Email:
cservice@ssww.com

FAX:
1-800-566-6678

S&S Worldwide

© Copyright 2012 S&S® Worldwide Inc. All rights reserved. No part of this project may be copied or duplicated without the express written permission of S&S Worldwide.

Reorder Number
GP1731 | 1.1

S&S® Worldwide
MAKING IT EASY
to Help People Play and Learn

Gee-Perz®
Just Add Imagination... We Provide the Rest!

Lanterns (Pk/12)

PLEASE READ ALL INSTRUCTIONS BEFORE STARTING

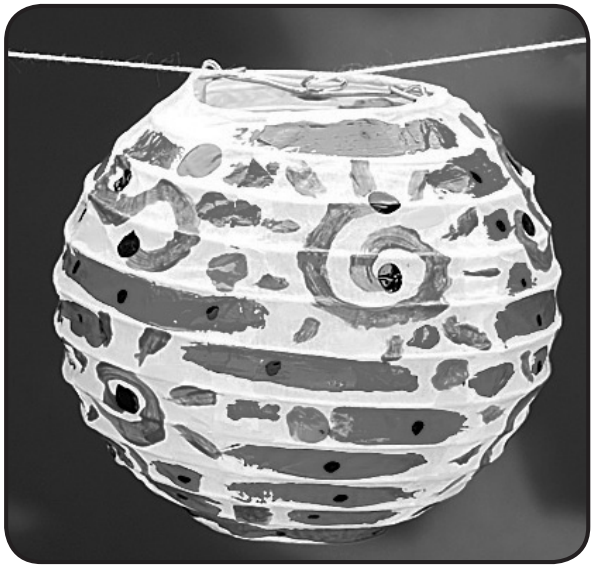

YOUR KIT CONTAINS:
- Paper Lanterns with Frame
- Paint
- Brushes
- Tablecloth

AGE GROUP: 8 and up
PROJECT TIME: 30 minutes

YOU WILL NEED:
- Containers for Water
- Paper Towels

GP1731

INSTRUCTIONS:

1. Assemble your lantern by putting the frame into the round hole opening and grabbing both ends of the lantern to expand the paper to make a full ball shape. Move the frame into position in the inside of the paper lantern. The small curved hook area on the frame should be at the top of the lantern.

   With the bottom in place (fig A), bend the plastic frame to insert one side of the plastic tip into the hole (fig B). Bend the other side of the plastic frame to insert the second tip into the loop.

2. Paint the lantern in any colorful design.

3. Allow to dry.

4. Clean up all paints and brushes immediately after finishing.

Paper lanterns have been used for many types of celebrations. Try decorating yours for any party theme.

These paper lanterns are for decorative purposes only and should not be used with any lights, candles or flames.

FIGURE A

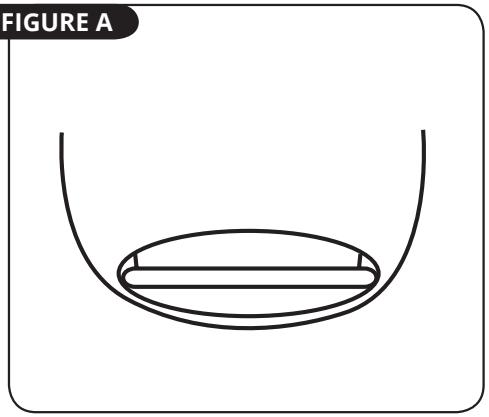
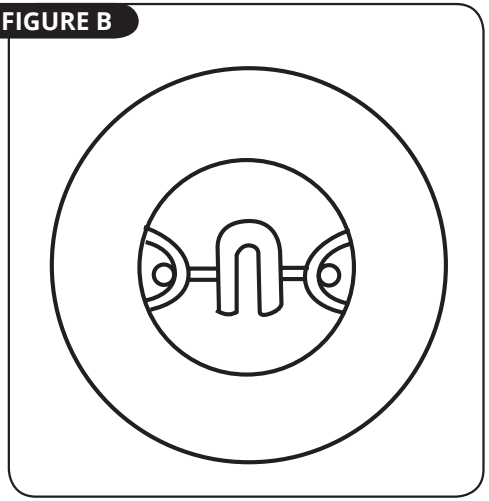
FIGURE B