Reorder Number

RE4 | 1.2

S&S® Worldwide
MAKING IT EASY
to Help People Play and Learn

Leading Kids to Higher Ground
Glory Mountain®
Crafts & Activities

Handprint Poem (Pk/30)

PLEASE READ ALL INSTRUCTIONS BEFORE STARTING

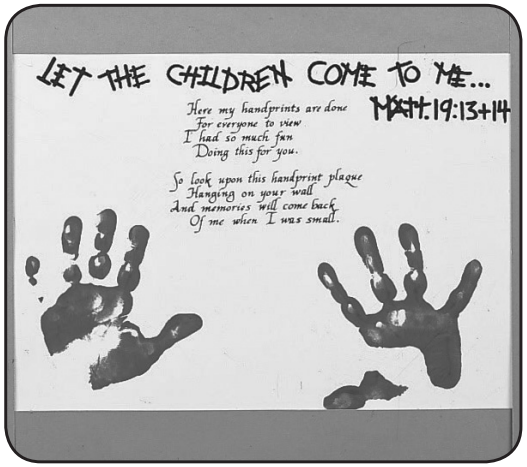

YOUR KIT CONTAINS:

- Preprinted Poem Sheets
- Red Tempera Paint
- Tablecloth

AGE GROUP: 3 and up
PROJECT TIME: 10 minutes

YOU WILL NEED:

- Shallow Flat Container
- Paper Towels

Call Toll-Free 1-800-243-9232
Online: ssww.com
Customer Service: 1-800-937-3482
Email: cservice@ssww.com FAX: 1-800-566-6678

S&S® Worldwide

© Copyright 2012 S&S® Worldwide Inc. All rights reserved. No part of this project may be copied or duplicated without the express written permission of S&S Worldwide.

Reorder Number

RE4 | 1.2

S&S® Worldwide
MAKING IT EASY
to Help People Play and Learn

Leading Kids to Higher Ground
Glory Mountain®
Crafts & Activities

Handprint Poem (Pk/30)

PLEASE READ ALL INSTRUCTIONS BEFORE STARTING

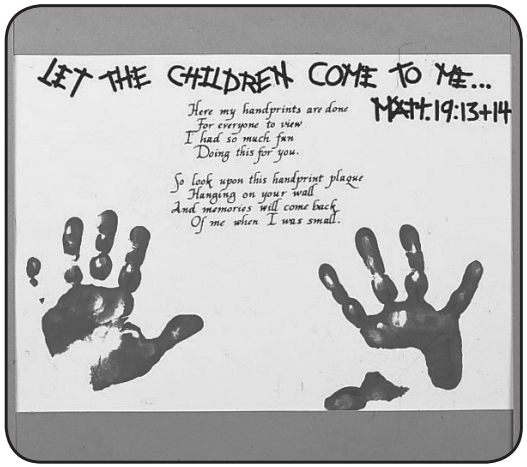

YOUR KIT CONTAINS:

- Preprinted Poem Sheets
- Red Tempera Paint
- Tablecloth

AGE GROUP: 3 and up
PROJECT TIME: 10 minutes

YOU WILL NEED:

- Shallow Flat Container
- Paper Towels

Call Toll-Free 1-800-243-9232
Online: ssww.com
Customer Service: 1-800-937-3482
Email: cservice@ssww.com FAX: 1-800-566-6678

S&S® Worldwide

© Copyright 2012 S&S® Worldwide Inc. All rights reserved. No part of this project may be copied or duplicated without the express written permission of S&S Worldwide.

RE4

INSTRUCTIONS:

1. Pour a little paint into a large shallow flat container similar to a lasagna pan.

2. a. Put one hand, palm down, into the tempera paint. Then rub both palms together, as if you were washing your hands.
   b. Place hands at the bottom left and right areas below poem.
   c. Pick up hands carefully so the poem is not smudged.
   d. Let dry 25 minutes.

3. When dry, the poem can be framed or glued to a piece of card board and hung.

If you enjoyed this kit, try
GP971, All About Me



RE4

INSTRUCTIONS:

1. Pour a little paint into a large shallow flat container similar to a lasagna pan.

2. a. Put one hand, palm down, into the tempera paint. Then rub both palms together, as if you were washing your hands.
   b. Place hands at the bottom left and right areas below poem.
   c. Pick up hands carefully so the poem is not smudged.
   d. Let dry 25 minutes.

3. When dry, the poem can be framed or glued to a piece of card board and hung.

If you enjoyed this kit, try
GP971, All About Me