GP1499 | Super Foam® Mosaic Nameplate (Pk/24)

MAKING IT EASY to SAVE MORE on your next order!

$10 OFF
Your Next Order of only $39.00 or more.

Please mention Offer Code: **M2467**
Minimum order $39 excludes shipping and taxes.
Limit one per order.
May not be combined with other offers or bid or contract pricing.
See current S&S® catalog or Help at ssww.com for Offer Terms and Conditions.
We reserve the right to terminate this offer at any time without notice.

Call Toll-Free
1-800-243-9232

Online:
ssww.com

Customer Service:
1-800-937-3482

Email:
cservice@ssww.com

FAX:
1-800-566-6678

S&S® Worldwide

© Copyright 2012 S&S® Worldwide Inc. All rights reserved. No part of this project may be copied or duplicated without the express written permission of S&S Worldwide.

Reorder Number
GP1499 | 1.1

S&S® Worldwide
MAKING IT EASY
to Help People Play and Learn

Gee-Perz®
Just Add Imagination... We Provide the Rest!

Super Foam® Mosaic Nameplate (Pk/24)

PLEASE READ ALL INSTRUCTIONS BEFORE STARTING



YOUR KIT CONTAINS:
- Black Nameplates
- Assorted Adhesive Foam
- Assorted Adhesive Foam
- Tiles
- Assorted Adhesive Foam Letters
- Plastic Table Cover

AGE GROUP: 6 and up
PROJECT TIME: 30 minutes

YOU WILL NEED:
- Scissors
- Pencil

GP1499

INSTRUCTIONS:

1. Select one nameplate and lay it on your work surface.
2. Decide on a design. Refer to the pattern on the next page or make up your own.
3. Peel the protective backing from the foam letters and apply them according to your pattern (see Figure A).

FIGURE A



4. Next, add the border pieces. Peel the protective backing from the tile and apply as pictured (see Figure B).

FIGURE B



5. Finally, fill in the rest of the nameplate using tiles. Cut tiles as desired to fit around your letters.

Basic Pattern